QUINTEN — VINCENT VAN DUYSEN 2016

1-



Quinten: perfectly proportioned sideboards, an attentive choice of materials and treatments such as matt or gloss laquered woods and, in the new finishes, copper or pewter, as well as attention to the individual details ensure that every single item of furniture is a piece of refined beauty, where lines and volumes blend harmoniously.

FEATURES

Cupboard available in different versions. The compartment with doors always has a finish in matt lacquer in the same colour as the doors and includes an internal shelf. Extractable trays can be accessorised with Eco Skin tray bottoms and dividers. MQ15/94-MQ14/94-MQ15/12-MQ14/12 cupboards can be fitted with a spotlight under the top to light the open compartment. To indicate when ordering because it is recessed into the top.

Quinten glass doors

Cupboard available in different versions, always closed with hinged doors of transparent glass. The interior is always made up of two pull-out trays, a shelf and a bronze mirror on the back panel.

DATASHEET

REGISTERED DESIGN

IX.2018

QUINTEN— VINCENT VAN DUYSEN

2-

4

FINISHES

BASE, SIDES, BACKS AND TRAY DIVIDERS FINISHES pewter colour paint copper paint

TRAYS AND TOPS FINISHES eucalyptus

grey oak graphite oak

INTERNAL SHELF FINISHES matt lacquer colours in the Molteni colour range • smoked glass

 excluding pewter colour and copper DOOR FINISHES
matt lacquer colours in the
Molteni colour range •
glossy lacquer colours in the
Molteni colour range •
pewter colour paint
copper paint

ECO SKIN BOTTOMS FOR TRAYS

grey mink hemp ivory dark brown

QUINTEN GLASS DOORS

BASE, SIDES, BACK AND DOOR PROFILES FINISHES pewter colour paint copper paint

TOPS, SHELVES AND TRAYS FINISHES eucalyptus grey oak graphite oak

The glass cupboards do not have additional accessories.

TECHNICAL INFORMATION

EXTERNAL COVERS, DOORS, SHELF AND INTERNAL PARTS Chipboard panel coverd in melamine facing painted in Molteni range colours.

TOP (TALL CUPBOARDS), TRAYS

Chipboard panel covered in veneer of Eucalyptus (Eucalyptus globulus) or Oak (Quercus).

TOP (SHORT CUPBOARDS)

Honeycomb panel covered with in veneer of Eucalyptus (Eucalyptus globulus) or Oak (Quercus).

STRUCTURAL BASE In painted steel.

GLASS SHELF

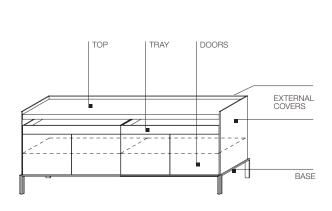
Tempered smoky glass, 8 mm thick.

BRONZE MIRROR

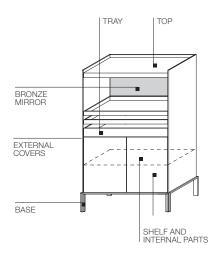
Silver bronze glass, 4 mm thick.

GLASS DOORS

Frame in copper or pewter colour painted extruded aluminium with 4 mm tempered transparent extraclear glass.



GLASS DOORS





REGISTERED DESIGN

IX.2018

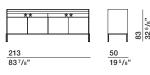
Dimensions in centimeters and inches. The right to discontinue and make changes is reserved. This information is based on the latest product information available at the time of printing.

QUINTEN-VINCENT VAN DUYSEN 2016

DIMENSIONS

- pull-out tray
- pull-out trays that can be accessorised with dividers

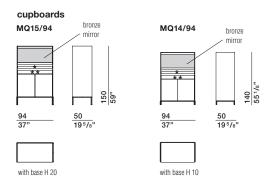
cupboard MQ08/21

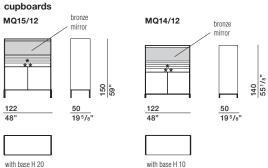


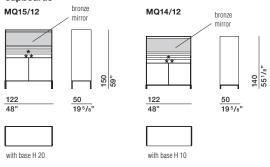


Molteni & C













W 85,9 D 43,6 W 39 3/4" D 17 1/8"



dividers for pull-out trays ** H 8,4 - 3 1/4"





W 85,9 D 35,8

W 39 3/4" D 14 1/8"



W 113,9 D 35,8

W 44 ⁷/8" D 14 ¹/8"

CDI08/21A

CEQ08/21



LED spotlight position



LED spotlight (includes battery rechargeable with a USB cable) W 14,5 D 5,5



W 5 3/4" D 2 1/8



DATASHEET

REGISTERED DESIGN

IX.2018



QUINTEN— VINCENT VAN DUYSEN 2016

DIMENSIONS

Quinten glass doors







VQ14/94











Molteni & C





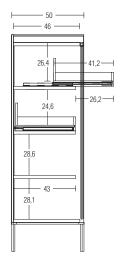


with base H 20



with base H 10





DATASHEET

REGISTERED DESIGN

IX.2018

Monemac						SS
FINISHES MOLTENI&C RANGE	MATT LACQUER	GLOSSY LACQUER	COLOURED GLASS	ETCHED COLOURED GLASS	CARTAPAGLIA LACQUERED only Gliss Master	STOPSOL GLASS TRANSPARENT STOPSOL GLASS
CHALK WHITE	•	•	•	•	•	
PEARL	•	•	•	•	•	
SILICA	•	•	•	•	•	
SAND	•	•	•	•	•	
DOVE GREY	•	•	•	•	•	
PLATINUM	•	•	•	•	•	
DUNE	•	•	•	•	•	
CLAY	•	•	•	•	•	
DOLOMITE GREY	•	•	•	•	•	
COPPER	•	•	•	•	•	
RUST	•	•	•	•	•	
RUBY	•	•	•	•	•	
CARAMEL	•	•	•	•	•	
МОКА	•	•	•	•	•	
MUSTARD	•	•	•	•	•	
LIGHT BLUE GREY	•	•	•	•	•	
PEWTER COLOUR	•	•	•	•	•	
ANTHRACITE	•	•	•	•	•	
BLACK	•	•	•	•	•	
STOPSOL						•
LESSLESS RED only matt lacquer	•					

FINISHES MOLTENI&C RANGE

IX.2018

WOODS MARBLES METAL PARTS WHITE CARRARA BLACK CHROME EUCALYPTUS AMERICAN WALNUT RED LAGUNA GRAPHITE OAK EMPERADOR DARK PEWTER COLOUR GREY OAK BLACK MARQUINA COPPER BRONZE BLACK OAK WALNUT SAHARA NOIR DOOR FRAME, TRACK COVERING PROFILES CALACATTA GOLD ASH WOOD IN NATURAL COLOUR **BROWN ALUMINIUM** ASH WOOD STAINED BLACK

The finishes shown are indicative and refer to the entire production range. We recommend that you consult the "Colour Range" samples which shown the complete range of finishes, including those not shown here. Molteni&C reserves the right to modify the range without warning.

FINISHES MOLTENI&C RANGE

MELAMINE STRUCTURE GLISS MASTER MELAMINE FRONT ECO SKIN GLISS MASTER CARTAPAGLIA WHITE WHITE SHANTUNG **IVORY** HEMP GREY SHANTUNG CARTAPAGLIA ANTHRACITE CARTAPAGLIA SILICA MELAMINE STRUCTURE GLISS MASTER, MASTER DRESSING, GLISS WALK-IN GRAFFIATO SILICA DARK BROWN SILVER CEMBRAN GREY GRAFFIATO BRONZE LARIX DARK SILK DOVE GREY MELAMINE STRUCTURE FINE GRAIN GLISS MASTER, MASTER DRESSING SILK SILICA FINE GRAIN WHITE SILK CHALK WHITE