# Molteni & C

909 — LUCA MEDA 1991

1-



This is a line of modular chests of drawers whose elements can be used individually or combined to form a large container unit. It's a re-invention of the chest of drawers, standing between the rational and the traditional. Top in coloured glass, wood, glossy lacquered or matt lacquered. Drawers fronts in glossy lacquered or matt lacquered. A particular version with a refined open compartment and an aluminum structure supporting the drawers.

DATASHEET

REGISTERED DESIGN

IX.2018

909-LUCA MEDA

#### **FINISHES**

#### STRUCTURE FINISHES

matt lacquer colours in the Molteni colour range

#### DRAWER FINISHES

matt lacquer colours in the Molteni colour range - glossy lacquer colours in the Molteni colour range

#### TOP FINISHES

matt lacquer colours in the Molteni colour range - glossy lacquer colours in the Molteni colour range - eucalyptus - grey oak - graphite oak -

coloured glass in the Molteni colour range - etched coloured glass in the Molteni colour range

### Molteni & C

#### HANDLE AND INSERT OF THE PRESSURE-OPENING DOORS FINISH

shiny chrome or pewter colour painted

#### LEGS FINISHES

black - shiny chrome

**2**—

#### **TECHNICAL INFORMATION**

#### STRUCTURE AND FRONT

Wood particleboard with melamine facing painted in the colours available in the "Molteni Range".

#### SIDES AND INTERNAL DRAWER BOTTOM

Particleboard panel, coated with melamine resin.

#### HANDLE

In chrome plated or pewter colour painted metal.

#### OPEN COMPARTMENT

Frame in extruded glossy or pewter colour anodised aluminium with tempered coloured etched glass (th.4mm). Adjustable metallic feet.

#### **GLASS TOP**

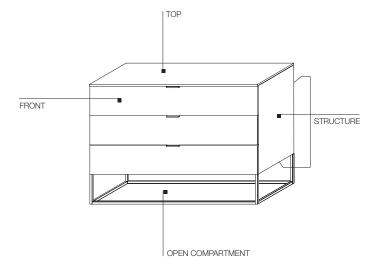
Glass (th. 10mm), tempered coloured extralight or etched and coloured in the colours available in the "Molteni Range".

#### WOODEN TOP

MDF panel veneered with wood – Oak (Quercus), Eucalyptus (Eucalyptus globulus) – or faced with melamine painted in the "Molteni Range" colours.

#### ADJUSTABLE FEET

Non-skid plastic material.



DATASHEET

REGISTERED DESIGN

IX.2018

Dimensions in centimeters and inches. The right to discontinue and make changes is reserved. This information is based on the latest product information available at the time of printing.

# LUCA MEDA 1991

#### **DIMENSIONS**

#### Notes

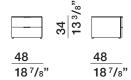
- The finishing top is compulsory.
- Standard version comes with partially extractable runners.
- Fully extractable runners on request.

## Molteni & C

3-4

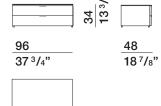
#### drawer unit with 2 drawers

NTM4/32 - NTP4/32



#### drawer unit with 2 drawers

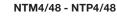
NTM9/32 - NTP9/32

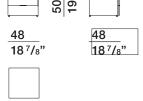




drawer unit with 1 drawer

#### drawer unit with 3 drawers



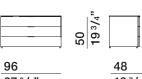




drawer unit with 1 drawer

#### drawer unit with 3 drawers

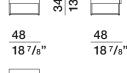
NTM9/48 - NTP9/48





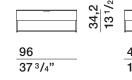






NCM4/16 - NCP4/16





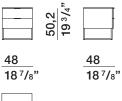
NCM9/16 - NCP9/16



handle	pressure-opening	handle	pressure-opening	handle	pressure-opening

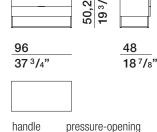
#### drawer unit with 2 drawers

NCM4/32 - NCP4/32

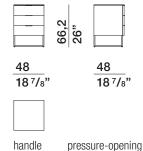


handle	pressure-opening

### drawer unit with 2 drawers NCM9/32 - NCP9/32



### drawer unit with 3 drawers NCM4/48 - NCP4/48



#### DATASHEET

REGISTERED DESIGN

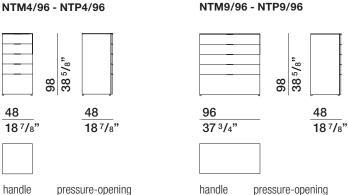
IX.2018

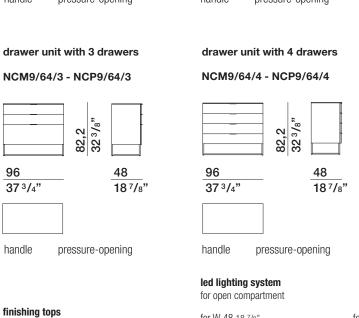
Molteni & C

4

#### **DIMENSIONS**

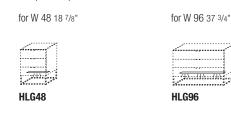
#### drawer unit with 3 drawers drawer unit with 3 drawers drawer unit with 4 drawers NCM9/48 - NCP9/48 NTM9/64/3 - NTP9/64/3 NTM9/64/4 - NTP9/64/4 66,2 26" 66. 66 26" 96 96 96 **37** 3/4" 18<sup>7</sup>/8" 18<sup>7</sup>/8" 37<sup>3</sup>/<sub>4</sub>" 37<sup>3</sup>/<sub>4</sub>" 18 <sup>7</sup>/<sub>8</sub>" handle handle handle pressure-opening pressure-opening pressure-opening drawer unit with 5 drawers drawer unit with 5 drawers NTM4/96 - NTP4/96 NTM9/96 - NTP9/96







D 48,4 th 1



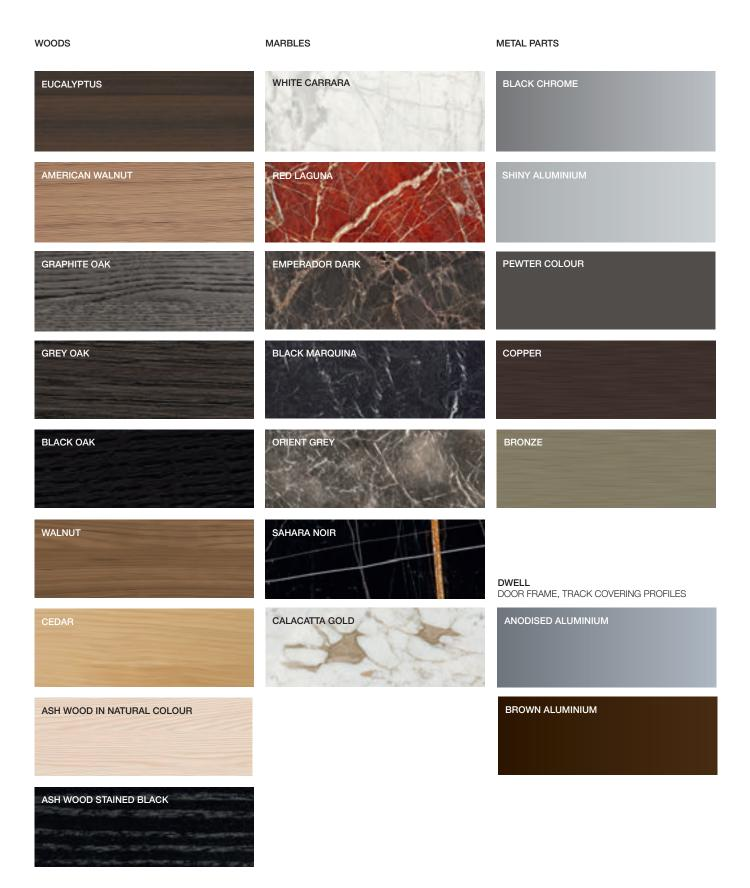
IX.2018

# Molteni & C

FINISHES MOLTENI&C RANGE IX.2018

CHALK WHITE	<ul> <li>MATT LACQUER</li> </ul>	GLOSSY LACQUER	COLOURED GLASS	ETCHED COLOURED GLASS	CARTAPAGLIA LACQUERED only Gliss Master	STOPSOL GLASS TRANSPARENT STOPSOL GLASS
PEARL	•	•	•	•	•	
SILICA	•	•	•	•	•	
SAND	•	•	•	•	•	
DOVE GREY	•	•	•	•	•	
PLATINUM	•	•	•	•	•	
DUNE	•	•	•	•	•	
CLAY	•	•	•	•	•	
DOLOMITE GREY	•	•	•	•	•	
COPPER	•	•	•	•	•	
RUST	•	•	•	•	•	
RUBY	•	•	•	•	•	
CARAMEL	•	•	•	•	•	
МОКА	•	•	•	•	•	
MUSTARD	•	•	•	•	•	
LIGHT BLUE GREY	•	•	•	•	•	
PEWTER COLOUR	•	•	•	•	•	
ANTHRACITE	•	•	•	•	•	
BLACK	•	•	•	•	•	
STOPSOL						•
LESSLESS RED only matt lacquer	•					

The finishes shown are indicative and refer to the entire production range. We recommend that you consult the "Colour Range" samples which shown the complete range of finishes, including those not shown here. Molteni&C reserves the right to modify the range without warning.



MELAMINE STRUCTURE GLISS MASTER MELAMINE FRONT ECO SKIN GLISS MASTER CARTAPAGLIA WHITE WHITE SHANTUNG **IVORY** HEMP GREY SHANTUNG CARTAPAGLIA ANTHRACITE CARTAPAGLIA SILICA MELAMINE STRUCTURE GLISS MASTER, MASTER DRESSING, GLISS WALK-IN GRAFFIATO SILICA SILVER CEMBRAN DARK BROWN GREY GRAFFIATO BRONZE LARIX DARK SILK DOVE GREY MELAMINE STRUCTURE
GLISS MASTER, MASTER DRESSING **FINE GRAIN** SILK SILICA FINE GRAIN WHITE SILK CHALK WHITE