# Molteni&C

### D.655.1 - D.655.2 CHESTS OF DRAWERS — GIO PONTI 1952-55 / 2012



Marked by hand-painted white drawer fronts with applied handles in various wood kinds (elm, Italian walnut, mahogany and rosewood). Chest of drawers designed in several versions in the period from 1952 to 1955. The new version was produced using original drawings kept in the Gio Ponti Archives and the art direction for the Gio Ponti Collection came from Studio Cerri & Associati.The elmwood frame rests on satin brass feet.

#### DATASHEET

**1**-2

REGISTERED DESIGN IX.2018 D.655.1 - D.655.2 CHESTS OF DRAWERS— GIO PONTI 1952-55 / 2012

### FINISHES

Marked by hand-painted white drawer fronts with applied handles in various wood kinds (elm, Italian walnut, mahogany and rosewood). The elmwood structure rests on satin brass feet.

### **TECHNICAL INFORMATION**

STRUCTURE, BASE, BACK AND PARTITION Panel in multi-layer poplar (Populus alba) with sliced Elm veneer (Ulmus rubra).

### FRONTS WITH HANDLES

Medium density fibreboard panel. Hand brush painted in white acrylic. Handles in solid abura wood (Mitragyna Ciliata) with solid Italian walnut (Juglans regia), Elm (Ulmus rubra), Rosewood (machaerium scleroxylon) and Mahogany (entandophragma cykindricum) veneer.

## Molteni&C

2-

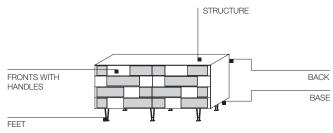
2

DRAWER INTERIOR SIDES In solid toulipier wood (liriodendron tulipifera) with sliced Elm veneer.

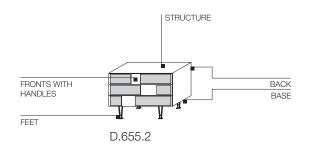
DRAWER INTERIOR BACK In multi-layer poplar with sliced Elm veneer.

### DRAWER INTERIOR BOTTOM Medium density fibreboard panel with sliced Elm veneer.

ADJUSTABLE FEET Satin brass with felt for floor placement.



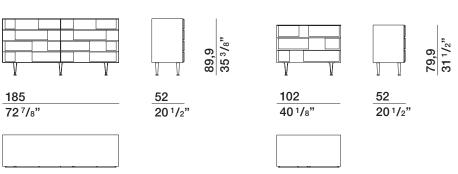




### DIMENSIONS

### chests of drawers

D.655.1



### DATASHEET

REGISTERED DESIGN IX.2018

moltenigroup.com

Dimensions in centimeters and inches. The right to discontinue and make changes is reserved. This information is based on the latest product information available at the time of printing.

D.655.2